Index Overview

14 May 2023





Content

- 1. Nifty 50
- 2. Bank Nifty
- 3. Sensex
- 4. Nifty Pharma
- 5. Nifty IT
- 6. Nifty Media
- 7. Nifty Auto
- 8. Nifty Energy
- 9. Nifty FMCG
- 10. Nifty Metal
- 11.Nifty PSU Bank
- 12. Nifty Realty
- 13.MM99 Special Blog
- 14.MM99 Mobile App



Nifty 50

M	arket Ma	antra 99				DATA SUM	POINTERS RE	POINTERS REPORT		PORTS	CONCEPTUA	REPORTS	
	hange uity Stocks	Time Fran ▼ WEEKL		From Date 30/04/2023	}		Date //05/2023		=	Search B		×	Ticker Nifty 50
	SR.NO	DATE	HIGH	LOW	CLOSE	AVERAGE	RANGE	SCENARIO	ZOI	NE 🕕	GAP ①	CRUISER	FLOOR
	1	05-05-2023	18267.45	18042.40	18069.00	18126.28	225.05						
	2	12-05-2023	18389.70	18100.30	18314.80	18268.27	289.40		GF	REEN			

Current Setup

• This week 18178 on the Downside and 18452 on the upside will play an important role for further movement of the market.

- A fall below 18178 will take market towards 18135-18025-17946
- A rise above 18452 will take market towards 18493-18604-18680



Nifty BANK

M	larket Ma	antra 99				DATA SUMMARY		POINTERS REPORT		REI	PORTS	CONCEPTUAL	REPORTS
	change uity Stocks	Time Frai ▼ WEEKL		From Date 30/04/2023	3		Date 3/05/2023		=	Search By		×	Ticker Nifty Bank
	SR.NO	DATE	HIGH	LOW	CLOSE	AVERAGE	RANGE	SCENARIO	ZC	ONE 1	GAP ①	CRUISER	FLOOR
	1	05-05-2023	43739.80	42582.20	42661.20	42994.40	1157.60)					
	2	12-05-2023	43905.95	42780.30	43793.55	43493.27	1125.65	5	C	BREEN			

Current Setup

• This week 42933 on the downside and 44330 on the upside will play an important role for further movement of the market.

- A fall below 42933 will take market towards 42667-42361-41972
- A rise above 44330 will take market towards 44489-44919-45225



Sensex

М	arket M	antra 99				DATA SUMMARY			POINTERS REPORT REPORTS			CONCEPTUAL REPORTS		
	hange uity Stocks	Time Fra ▼ WEEKL		From Date 30/04/2023	}		To Date	5/2023			ch By Index ICES	×	Ticker SENSEX	
	SR.NO	DATE	HIGH	LOW	CLOSE	AVERA	.GE	RANGE	SCENARIO	ZONE	GAP G	CRUISER 1	FLOOR	
	1	05-05-2023	61797.91	61002.17	61054.29	61284.	.79	795.74						
	2	12-05-2023	62168.22	61166.09	62027.90	61787.	.40	1002.13		GREE	N			

Current Setup

• This week 61262 on the downside and 62505 on the upside will play an important role for further movement of the market.

- A fall below 61262 will take market towards 61025-60753-60406
- A rise above 62505 will take market towards 62647-63030-63302



Nifty PHARMA

IVI	arket Ma	antra 99				DATA SU	MMARY	POINTERS RE	PURI KI	PURIS	CONCEPTUA	L REPURT	8
	nange uity Stocks	Time Frar ▼ WEEKL		From Date 30/04/2023			To Date 13/05/2023		Search E	*	×	Ticker Nifty Pha	arma
	SR.NO	DATE	HIGH	LOW	CLOSE	AVERAG	E RANGE	SCENARIO	ZONE 1	GAP ①	CRUISER	FLOOR	CL(> I
	1	05-05-2023	12677.40	12549.20	12608.35	12611.6	5 128.20						
	2	12-05-2023	12760.90	12435.25	12486.70	12560.9	5 325.65		RED				

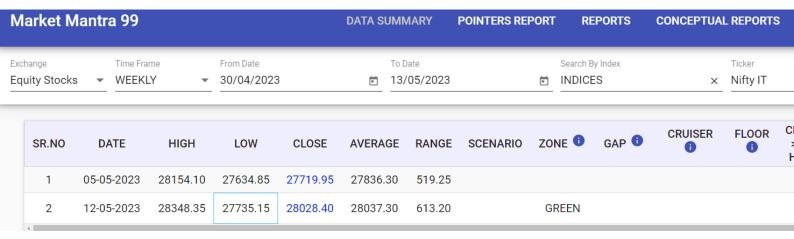
Current Setup

• This week 12332 on the downside and 12642 on the upside will play an important role for further movement of the market.

- A fall below 12332 will take market towards 12285-12161-12072
- A rise above 12642 will take market towards 12687-12812-12900



Nifty IT

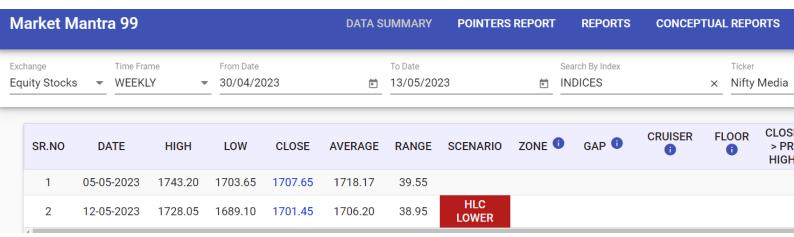


Current Setup

• This week 27738 on the downside and 28320 on the upside will play an important role for further movement of the market.

- A fall below 27738 will take market towards 27649-27415-27248
- A rise above 28320 will take market towards 28407-28640-28810

Nifty MEDIA

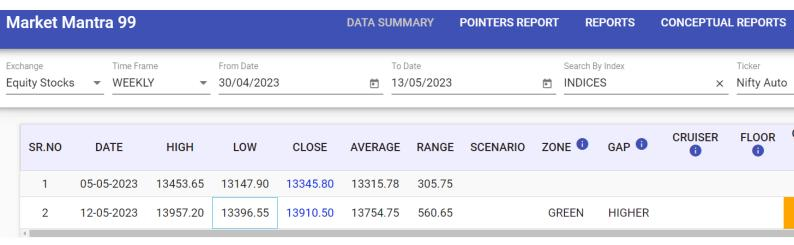


Current Setup

• This week 1683 on the downside and 1720 on the upside will play an important role for further movement of the market.

- A fall below 1683 will take market towards 1677-1662-1651
- A rise above 1720 will take market towards 1725-1740-1750

Nifty AUTO

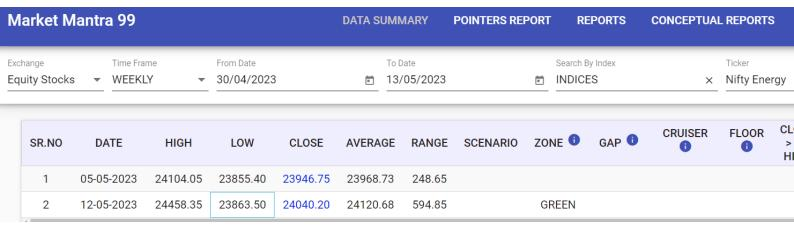


Current Setup

• This week 13482 on the downside and 14176 on the upside will play an important role for further movement of the market.

- A fall below 13482 will take market towards 13349-13197-13003
- A rise above 14176 will take market towards 14256-14471-14623

Nifty ENERGY



Current Setup

• This week 23759 on the downside and 24322 on the upside will play an important role for further movement of the market.

- A fall below 23759 will take market towards 23672-23445-23283
- A rise above 24322 will take market towards 24407-24635-24796



Nifty FMCG

Ma	arket Ma	antra 99				DATA SUM	MARY	POINTERS RE	PORT	T RI	EPORTS	CONCEPTUA	L REPORTS
Exchange Equity Stocks		Time Frame WEEKLY		From Date 30/04/2023		To Date 13/05/2023		Search E		,	×	Ticker Nifty FMCG	
	SR.NO	DATE	HIGH	LOW	CLOSE	AVERAGE	RANGE	SCENARIO	ZO	NE 🕕	GAP 1	CRUISER 1	FLOOR (
	1	05-05-2023	48326.05	47638.15	48186.15	48050.12	687.90						
	2	12-05-2023	49223.60	48228.60	48950.75	48800.98	995.00		G	REEN	HIGHER		

Current Setup

• This week 48480 on the downside and 49422 on the upside will play an important role for further movement of the market.

- A fall below 48480 will take market towards 48335-47955-47685
- A rise above 49422 will take market towards 49565-59945-50216

Nifty METAL

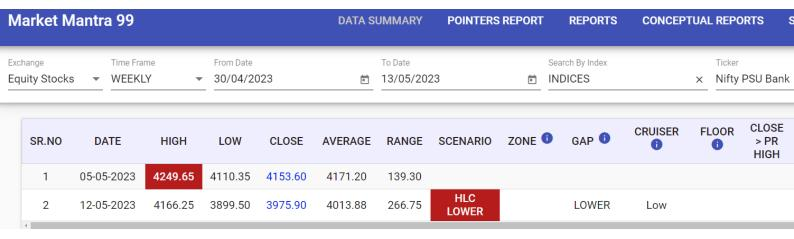
M	arket Ma	antra 99				DATA S	DATA SUMMARY POINTE			REPORTS	CONCEPTUAL REPORTS		
	nange uity Stocks	Time Fran ▼ WEEKL		From Date 30/04/2023		To Date 13/05/2023		:3	Search By Index INDICES		× Nifty Metal		
	SR.NO	DATE	HIGH	LOW	CLOSE	AVERAGE	RANGE	SCENARIO	ZONE 1	GAP ①	CRUISER	FLOOR	CLOSE > PR HIGH
	1	05-05-2023	5911.25	5787.10	5807.05	5835.13	124.15						
	2	12-05-2023	5914.20	5683.50	5690.90	5762.87	230.70		RED				

Current Setup

• This week 5580 on the downside and 5868 on the upside will play an important role for further movement of the market.

- A fall below 5580 will take market towards 5548-5460-5397
- A rise above 5868 will take market towards 5921-5984-6060

Nifty PSU Bank



Current Setup

• This week 3849 on the downside and 4102 on the upside will play an important role for further movement of the market.

- A fall below 3849 will take market towards 3811-3709-3636
- A rise above 4102 will take market towards 4140-4242-4315

Nifty REALITY

M	arket Ma	antra 99				DATA SUMMARY POIN			OINTE	RS REPORT	REPORTS	S CONC	CONCEPTUAL REPORTS		
	hange uity Stocks	Time Fram ▼ WEEKLY		From Dat			=	To Date 13/05/			<u> </u>	Search By Index INDICES		×	Ticker Nifty Realty
	SR.NO	DATE	HIGH	LOW	CLOSE	AVERAGE	R	ANGE	SCENA	RIO	ZONE 1	GAP ①	CRUISER	FLOOF	R CLOSE > PR HIGH
	1 (05-05-2023	450.20	442.20	445.05	445.82	{	8.00							
	2 1	12-05-2023	458.65	445.75	452.90	452.43	1	12.90			GREEN				true

Current Setup

• This week 446 on the downside and 459 on the upside will play an important role for further movement of the market.

- A fall below 446 will take market towards 444-440-436
- A rise above 459 will take market towards 460-465-469



Introducing MM99 Mobile App

MM99 proudly announces the launch of our new mobile application. Click here (from Android phone) to download the app

The App is available in **17 Languages** and covers **11 world markets**. So no matter what you speak and where you are from you will be able to take advantage of our services. Check the below details -

World Languages	Indian Languages	World Markets
English	Hindi	US
Arabic	Marathi	China
German	Gujarati	Australia
Spanish	Bengali	Europe
French	Telugu	Japan
Japanese	Tamil	UK
Portuguese	Kannada	Brazil
Russian	Punjabi	Taiwan
Chinese		South Korea
		India
		Russia
		New Zeland

The app provide timely updates for traders and investors looking to invest in - Positional | Intraday | Index F&O| Stock F&O| Commodity | Crypto currencies

The app is designed to follow the various strategies taught by our <u>Mentor and Founder</u> **Mr. Rohan Shinde** in our courses and gives accurate signals along with entry levels, SL and targets. All you need to do is follow it and keep faith:)

So what are you waiting for you?? Click here and get started

Available on Android and iOS



MM99 Blog Spot

Options Trading - A way for fixed income - Provided you follow the Rules.

- How did they do it? How is it possible? Can I do it?
- Are options a dangerous game?
- Why can't we make money in options?

Options trading is successfully provided we follow the rules:

..... Read more







🔇 9137594010 | 9323001715

About

Team "MARKET MANTRA99" is a group of talented market analysts, trade strategists They are specialists in their own right and are hand-picked because of their deep domain expertise and experience in using "PRICE POWER ANALYSIS + TIME FRAMES" for trading. We are enthused with the idea of simplifying trading with our innovative techniques and making trading look simple and easy to understand.

Disclosures and Disclaimer

The website www.marketmantra99.com is owned and operated by Rohan Shinde. The contents of this site are based upon the theory of Price Analysis & Time Frame concept of the Financial Markets. The analysis of the market movements & future market price trends is offered as a source of information. They are the views of www.marketmantra99.com only and are in the form of Equity Market Research. Under no circumstances it is to be considered as an offer to facilitate trading in the stock market, or a solicitation to buy or sell any security and/or options, futures, commodities, etc. The use of the information is entirely at the risk of the reader and it is his/her sole responsibility to evaluate the accuracy, completeness, and usefulness of the information. www.marketmantra99.com does not accept any liability arising out of the use of the information/articles. No representations can be made that the recommendations contained herein will be profitable or that they will not result in losses. It is entirely possible that the owner could have, from time to time, some trading or investment positions in the stocks being discussed on the site. This Website is not intended for distribution to, or use by, any person or entity, any jurisdiction or country, where such distribution or use would be contrary to local law or regulation. Reproduction in whole or in part without written permission is prohibited.



Rohan Shinde

Founder and Director – MARKET MANTRA 99

We are passionate about building innovative tools and platforms for traders and investors.

We have been practicing price power + Time frame concept for more then 10 years.



Karthik Ramkumar

Index Newsletter team. Index master trader team



Snehali Waykar

Associate – Index Newsletter team. Index master trader team



Arvind Gupta

Associate – Index Newsletter team. Index master trader team



Rohan Chavan

Associate – Index Newsletter team. You can also join our below groups for further knowledge and information

- Whatsapp <u>https://chat.whatsapp.com/KjhqxlbpZD6Hpb4dxdfNTj</u>
- Telegram –Index trades -<u>https://t.me/joinchat/tVGWAUbpTG8zNGFl</u>
- Telegram -Stock future / equityhttps://t.me/joinchat/UVhjvcV1Z8gyNjU1
- Our upcoming new letter will cover all index. Register on below link for weekly newsletter. - https://www.marketmantra99.com/







🔇 9137594010 | 9323001715

About

Team "MARKET MANTRA99" is a group of talented market analysts, trade strategists They are specialists in their own right and are hand-picked because of their deep domain expertise and experience in using "PRICE POWER ANALYSIS + TIME FRAMES" for trading. We are enthused with the idea of simplifying trading with our innovative techniques and making trading look simple and easy to understand.

Disclosures and Disclaimer

The website www.marketmantra99.com is owned and operated by Rohan Shinde. The contents of this site are based upon the theory of Price Analysis & Time Frame concept of the Financial Markets. The analysis of the market movements & future market price trends is offered as a source of information. They are the views of www.marketmantra99.com only and are in the form of Equity Market Research. Under no circumstances it is to be considered as an offer to facilitate trading in the stock market, or a solicitation to buy or sell any security and/or options, futures, commodities, etc. The use of the information is entirely at the risk of the reader and it is his/her sole responsibility to evaluate the accuracy, completeness, and usefulness of the information. www.marketmantra99.com does not accept any liability arising out of the use of the information/articles. No representations can be made that the recommendations contained herein will be profitable or that they will not result in losses. It is entirely possible that the owner could have, from time to time, some trading or investment positions in the stocks being discussed on the site. This Website is not intended for distribution to, or use by, any person or entity, any jurisdiction or country, where such distribution or use would be contrary to local law or regulation. Reproduction in whole or in part without written permission is prohibited.